


REV 4-3 21 2016

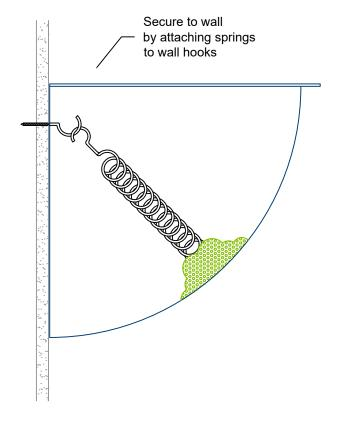
PV36-90 Quarter Dome Hemisphere Mirror

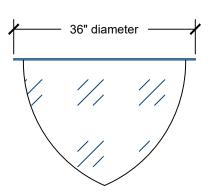
- Light-Weight acrylic with super bright image
- For areas up to 100 square feet
- Other diameters available
- Half and full domes available

Mounting Options

- Springs and wall hooks included







PV36-90 half dome hemisphere mirror

- Light-Weight acrylic with super bright image
- For areas up to 100 square feet
- 36" diameter
- 90 degree view