

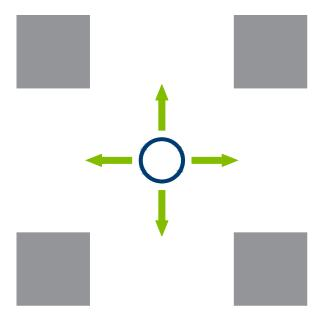
DEV/ A 2 24 2016

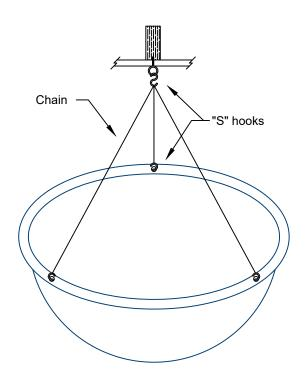
PV48-360 Full Dome Hemisphere Mirror

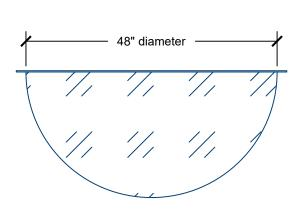
- Light-Weight acrylic with super bright image
- For areas up to 800 square feet
- Other diameters available
- Half and quarter domes available

Mounting Options

- Chain and "S" hooks included
- Ceiling attachment mechanism by others







PV48-360 full dome hemisphere mirror

- Light-Weight acrylic with super bright image
- For areas up to 800 square feet
- 48" diameter
- 360 degree view